PIXEL

The most exciting innovations develop when you have the freedom to think playfully. The challenge is to create a place that naturally compliments day-to-day working life - culturally and spatially. It is becoming particularly important to create zones in the office that promote a lively group dynamic. Furniture that is as flexible and unfussy as the team itself can help to create such a space. PIXEL provides the answer. These ingenious little boxes can be put together to make various different pieces of furniture. Whether it's a table, storage unit, seating area or all three at once – PIXEL always plays along.

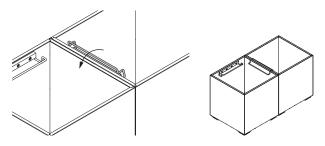


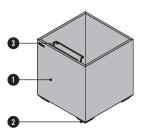
PRODUCT DESCRIPTION

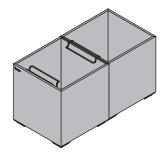
- PIXEL Box: width 360 mm, depth 360 mm, height 381 mm Box made of 12 mm natural pine plywood, untreated.
- 2 Glides (stacking connection): Synthetic material, black
- 3 Arms (row connection): steel (foldable), black

Functional principle

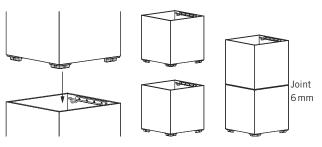
Row connection







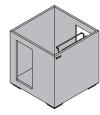
Stacking connection



OPTIONS

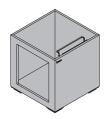
As a storage option for the PIXEL Pad.

PIXEL BOX WITH OPENINGS ON THE SIDE Dimension of the cut-out: Height 280 mm and width 130 mm



.....

PIXEL BOX WITH LARGE OPENING ON THE SIDE Dimension of the cut-out: Height 280 mm and width 260 mm



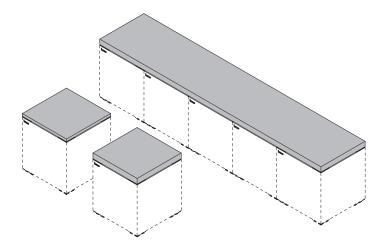
PIXEL TOP

PIXEL Top 180

Lightweight honeycomb panel with melamine surface 38 mm Dimension: 1.804 x 360 mm (as long as 5 PIXEL boxes) Colours & materials Melamine, MW white

PIXEL Top

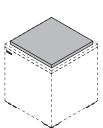
Melamine chipboard 19mm with mounted connectors or lightweight honeycomb panel with melamine surface 38mm Dimension: 360x360mm (1 PIXEL Box) Colours & materials Melamine, MW white



PIXEL PAD

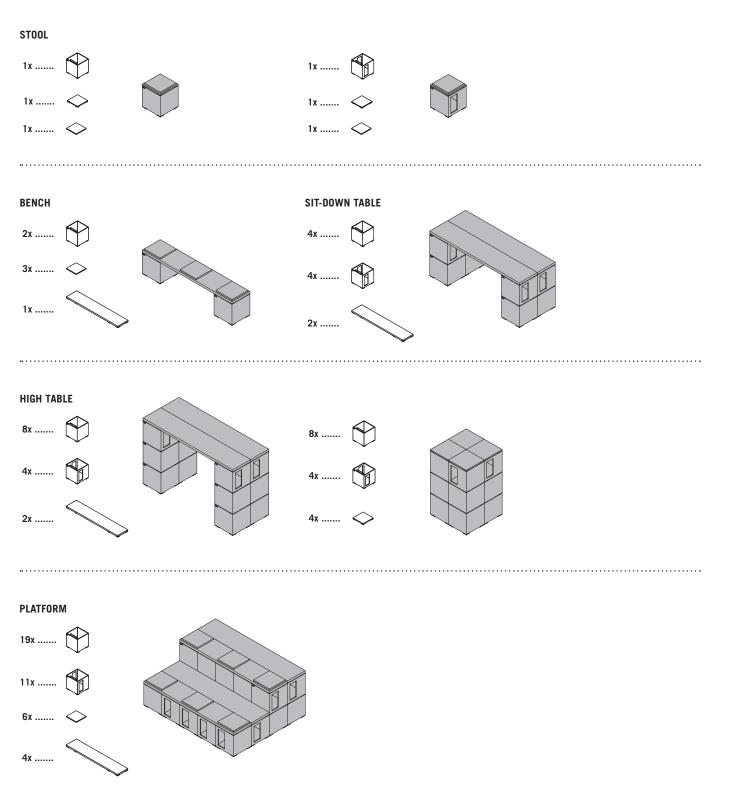
Cellular rubber padding 20 mm in black, loose on PIXEL Top, in fire-resistant version

.....



COMBINATION OPTIONS

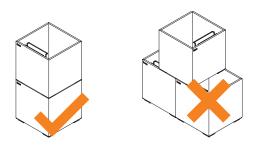
PIXEL offers a variety of possible arrangements; below is a sample of these options.



SAFETY INSTRUCTIONS

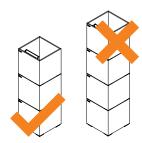


To ensure the stability, secure the arms by folding them!



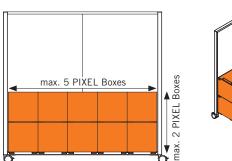
.....

Place the PIXEL Boxes on top of each other correctly!



.....

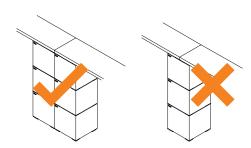
Don't build higher than three PIXEL Boxes!





Use of PIXEL supports in FRAME_S Board H-Type 10 PIXEL Boxes per side / total max. 20 PIXEL Boxes

Maximum load: 200 kg

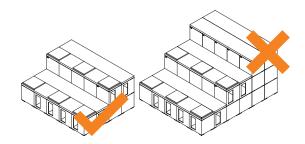


PIXEL Top 180 row connection

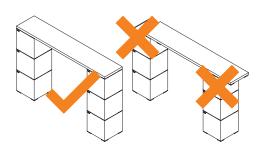


.....

No further stacking is permitted on a PIXEL Top!



No third level is permitted when a platform is used!



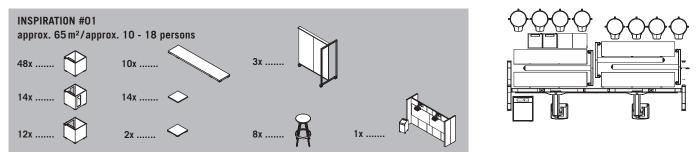
.....

.....

Position PIXEL Top 180 in a flush arrangement!



Sitting / standing on PIXEL Settings



DISCOVER



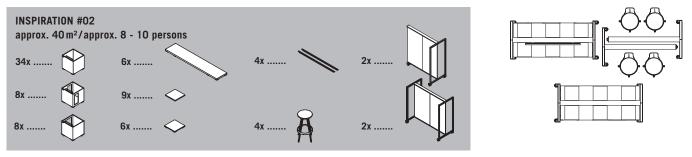












DISCOVER



CREATE

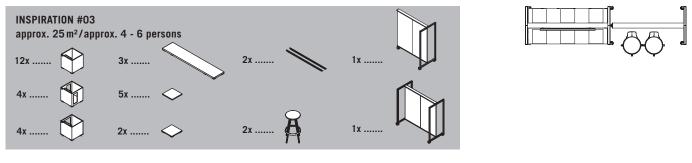












DISCOVER






CREATE

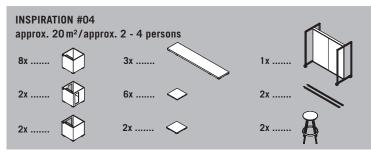


SHARE









DISCOVER



CREATE



SHARE

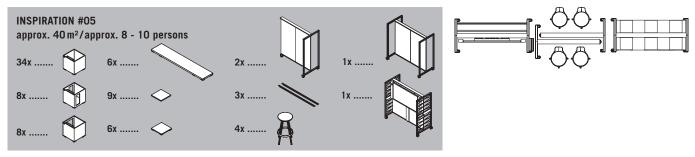












DISCOVER





CREATE









COLOURS & MATERIALS

PIXEL Box



Untreated nature

Information

Wood is a natural product whose growth might result in colour differences and irregularities. The wood is subject to differences in structure and colour between parts of one furniture item or compared to other furniture items of the same material. As long as they remain within the nature of the materials used and are customary in trade, they do not constitute cause for a warranty claim.

To satisfy the visual standards, PIXEL is deliberately made with untreated pine plywood and may contain knots as well as cracks in the surface layers. These design characteristics are proof of authenticity and not a valid reason for complaint.

PIXEL Tops



MW white

PIXEL Pad



black